



Mileage-Based User Fee Exploration

PRESENTED TO THE HOUSE SELECT COMMITTEE ON STRATEGIC TRANSPORTATION PLANNING AND LONG-TERM FUNDING SOLUTIONS





Today



TRANSPORTATION VALUES SHARED ACROSS THE STATE



WHY LOOK AT MILEAGE-BASED USER FEE (MBUF)?



WHAT WOULD MBUF MEAN FOR ME?




ENGAGING THE TRUCKING INDUSTRY



EXPLORING MBUF WITH NORTH CAROLINIANS

TETCOALITION.OR



The Coalition's Mission:

CONDUCT REAL-WORLD RESEARCH
AND BRING
INFORMATION TO
DECISIONMAKERS



TRANSPORTATION VALUES SHARED ACROSS **NORTH CAROLINA**





Most residents believe North Carolina is an excellent or good place to live and that highways are well-maintained.





Quality of NC State Highways





Ø

Transportation is a top-tier issue that North Carolina residents want their leaders to address.

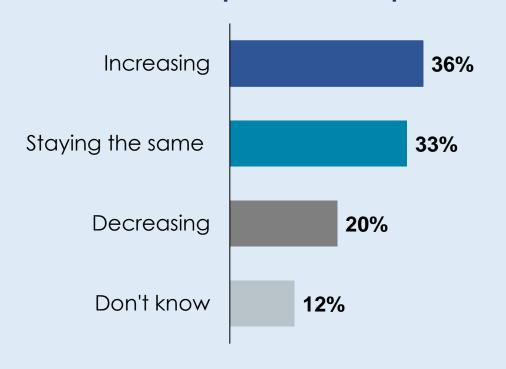
- 12% Education (general)
- 11% Jobs, economy
- 10% Roads, infrastructure
 - 10% Healthcare
 - 6% Politics / politicians
 - 6% Corona virus / COVID-19
 - 5% Education funding
 - 5% Taxes



North Carolina residents believe transportation funding is either increasing or staying the same.

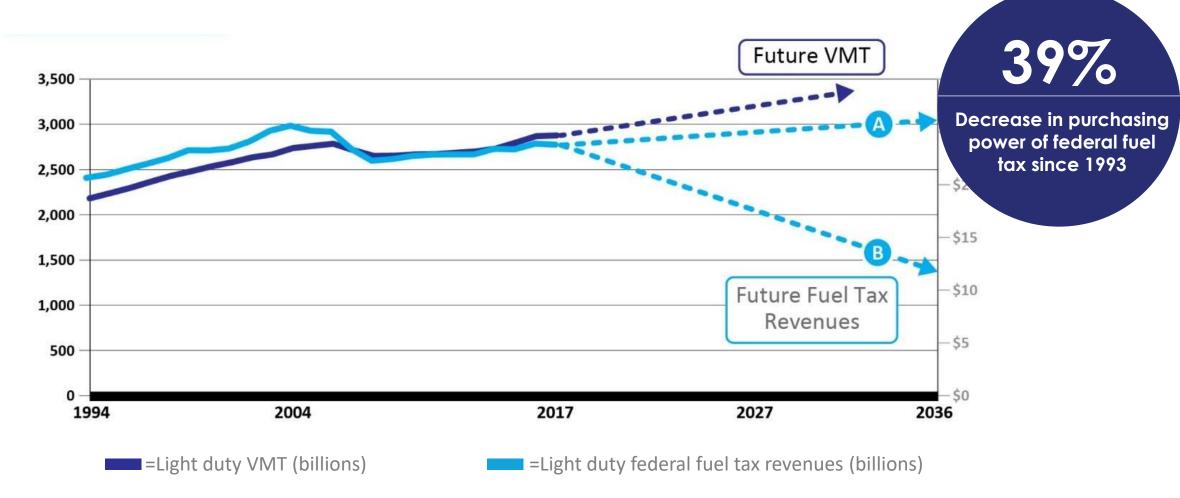


Perceptions of Transportation Funding






But how will we pay for transportation?





We need a new & sustainable way to fund our transportation system.





THE COALITION IS EXAMINING MBUF TO BRING YOU USEFUL INFORMATION.



) What are mileage-based user fees (MBUF)?

From this.....

To this.....





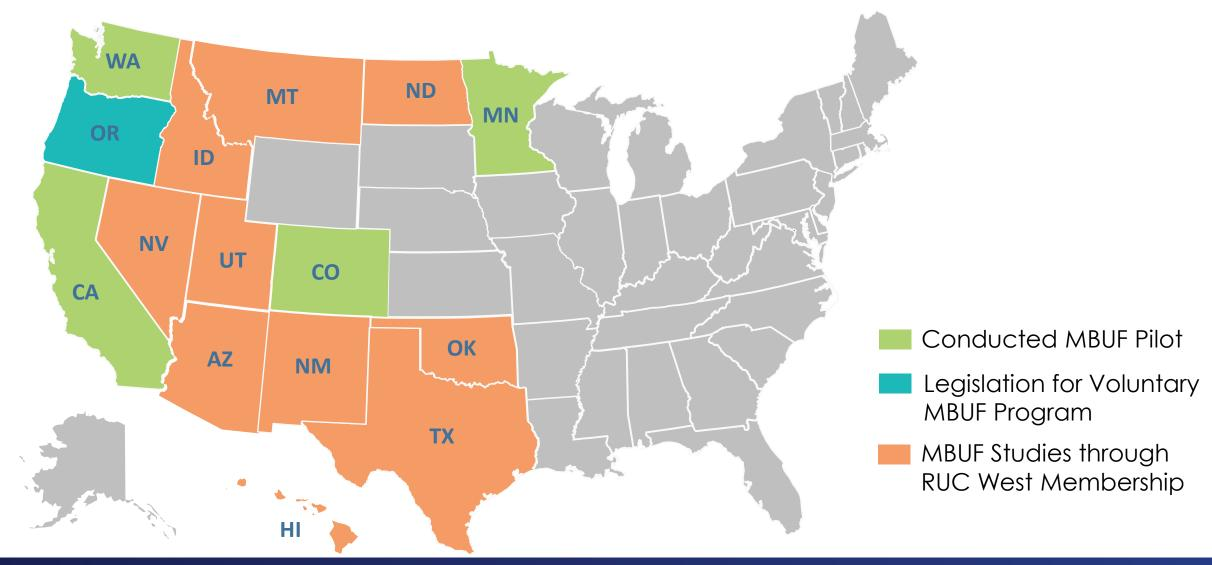
How much fuel you use



How many miles you drive

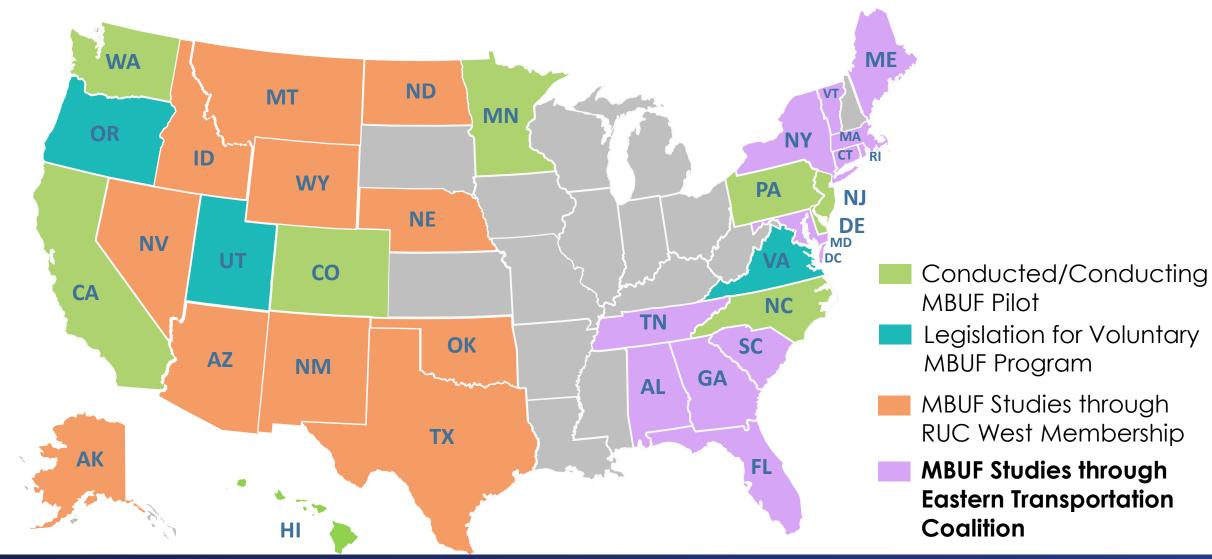


2016: States Exploring MBUF





2020: A Very Different MBUF Landscape



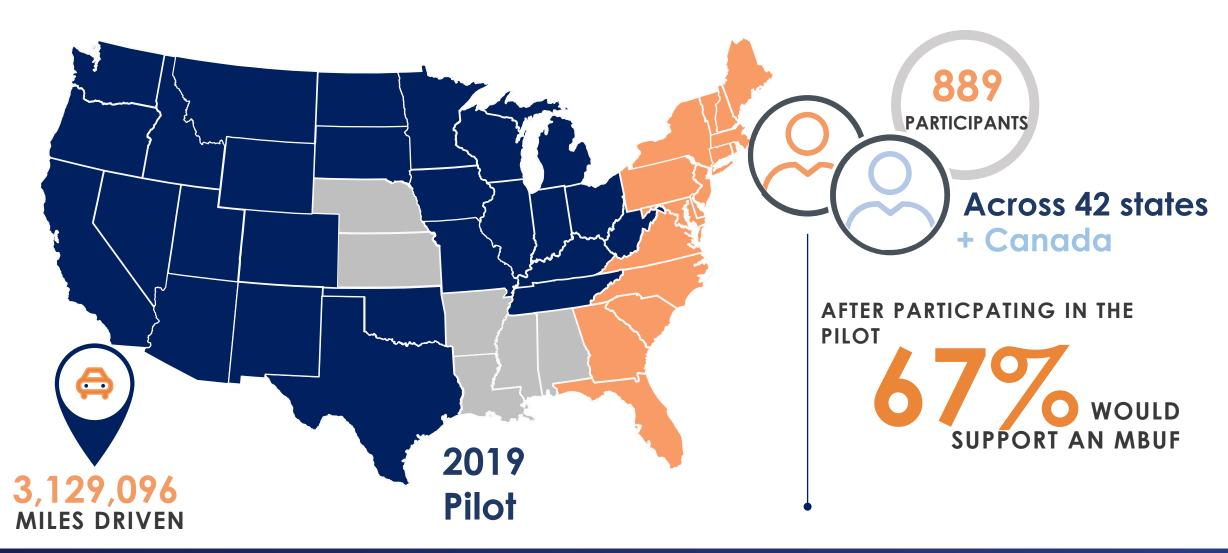


Surface Transportation System Funding Alternatives (STSFA) grants are funding MBUF research.

Topics explored in FOUR grants awarded to the Coalition:

- Out-of-State Mileage
 How will travel across boundaries be handled?
- Tolling
 What is the relationship between tolling and MBUF?
- Amenities
 Will value-added amenities help with public acceptance?
- Trucking
 How does a user fee fit into current requirements?

Real-world pilots increase understanding of MBUF.





(*) Pilots provide key insights



13% to 20% of mileage out-of-state



~65% learned how much they paid at the pump (31% thought it was more)



Privacy concerns dropped (57% to 30% and 46% to 20%)



67% - 80% would support MBUF implementation



WHY IS THE COALITION LEADING MBUF EXPLORATION?



17 States + D.C.

and 190 agencies


40% OF THE U.S. POPULATION

38% OF THE NATION'S JOBS

35% U.S. VEHICLE MILES TRAVELED

21% OF THE U.S. ROAD MILES

Stronger Together





PROGRAM TRACK COMMITTEES

TRANSPORTATION SYSTEMS MANAGEMENT & OPERATIONS

VPP MARKETPLACE

DATA TOOLS & USER GROUPS

TRAVELER INFORMATION

TRAFFIC INCIDENT /
EVENT MANAGEMENT

OPERATIONS ACADEMY

FREIGHT

FREIGHT PLANNING

FREIGHT DATA

TRUCK PARKING

SUPPLY CHAIN PERFORMANCE

FREIGHT ACADEMY

INNOVATION IN TRANSPORTATION

CONNECTED & AUTONOMOUS VEHICLE

TOLLING RECIPROCITY

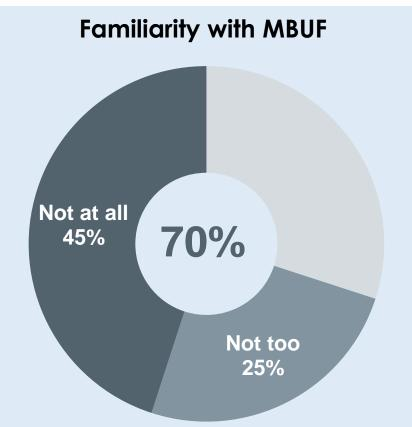
MILEAGE-BASED USER FEE

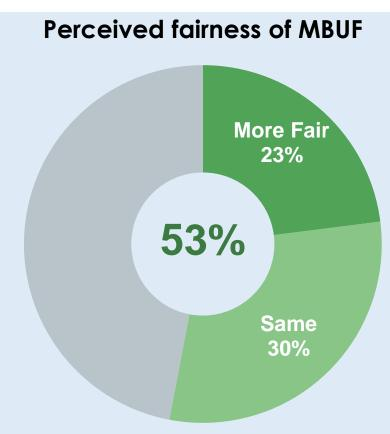


WHAT NORTH CAROLINA RESIDENTS THINK ABOUT MBUF.



Although residents are unfamiliar with MBUF, after a brief explanation, they view it as fair.



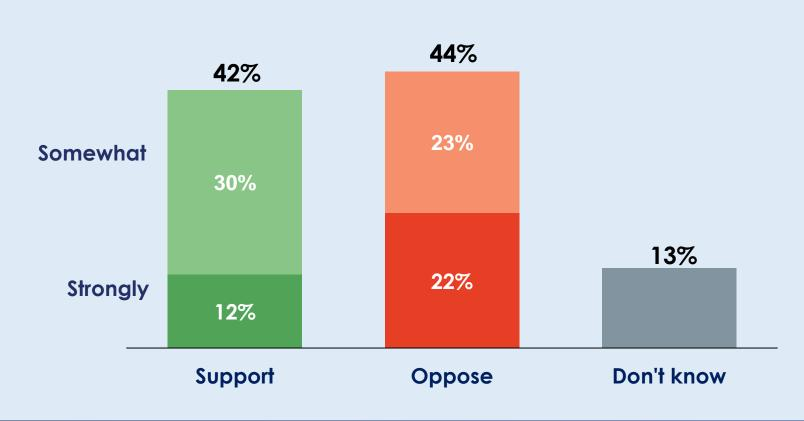




NC residents are split about whether a mileage-based user fee should be implemented as an alternative way to fund transportation.

Support:

45% New Jersey (2020) 40% Delaware (2020) 38% Pennsylvania (2019) 32% Washington (2017)





Residents across the state who support mileagebased user fees have a shared reason for doing so.

Rural

61% Efficient vehicles pay less in gas tax

60% Sustainable model


► 60% Gas tax is out of date



Suburban

> 57% Gas tax is out of date


55% Sustainable model 55% Gas tax is unfair



Urban

69% Gas tax is out of date

68% Everyone pays fair share 63% Gas tax is unfair






Residents also have shared concerns about a mileage-based user fee model.


Rural

81% Unfair to rural65% Out of state62% Personal information



Suburban


73% Unfair to rural66% Hassle62% Gas tax more fair



Urban

74% Hassle 65% Out of state

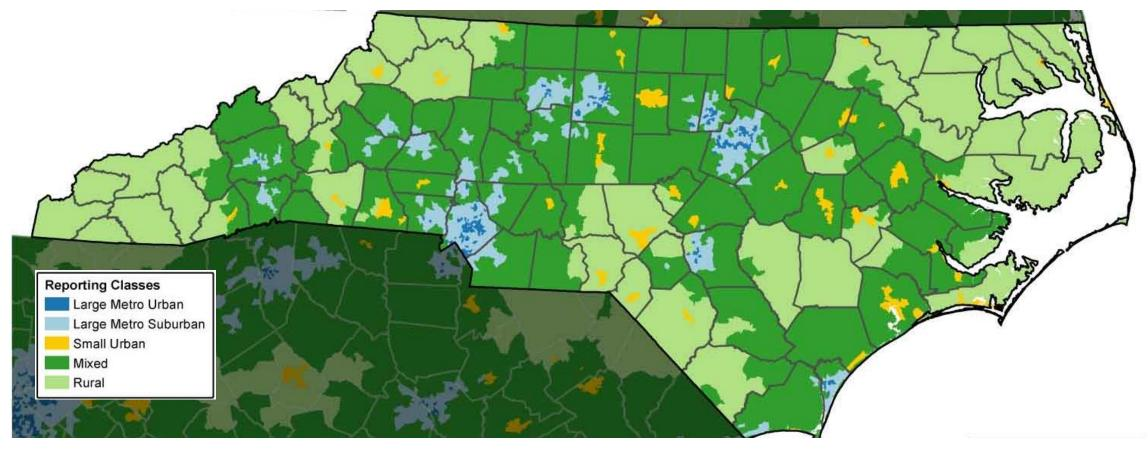
▶ 59% Unfair to rural



26



5 geographies capture driving patterns in North Carolina.



LM Urban	LM Suburban	Small Urban	Mixed	Rural
1,026,000	3,297,000	834,000	3,670,000	1,299,000



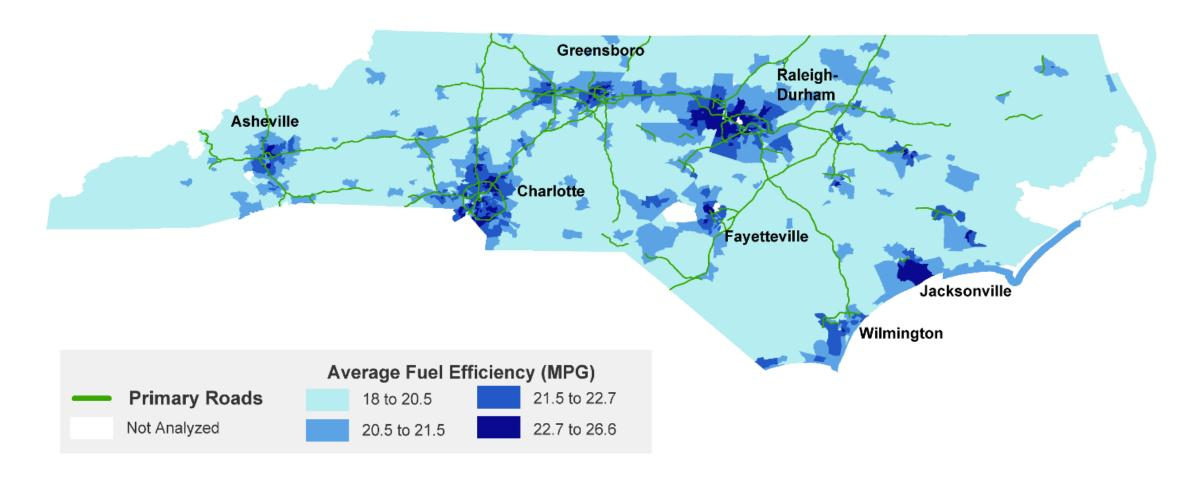


Rural and mixed communities travel longer distances.

Geography	% of Households	Avg VMT
LM Urban	10%	36.6
LM Suburban	33%	41.7
Small Urban	8%	36.9
Mixed	36%	55.6
Rural	13%	52.0
All Urban	51%	39.8
Statewide		46.9

Estimates are based on the Bureau of Transportation Statistics LATCH (Local Area Travel Characteristics of Households) research.

Vehicles in large metro urban areas see 13.5% higher fuel efficiency.

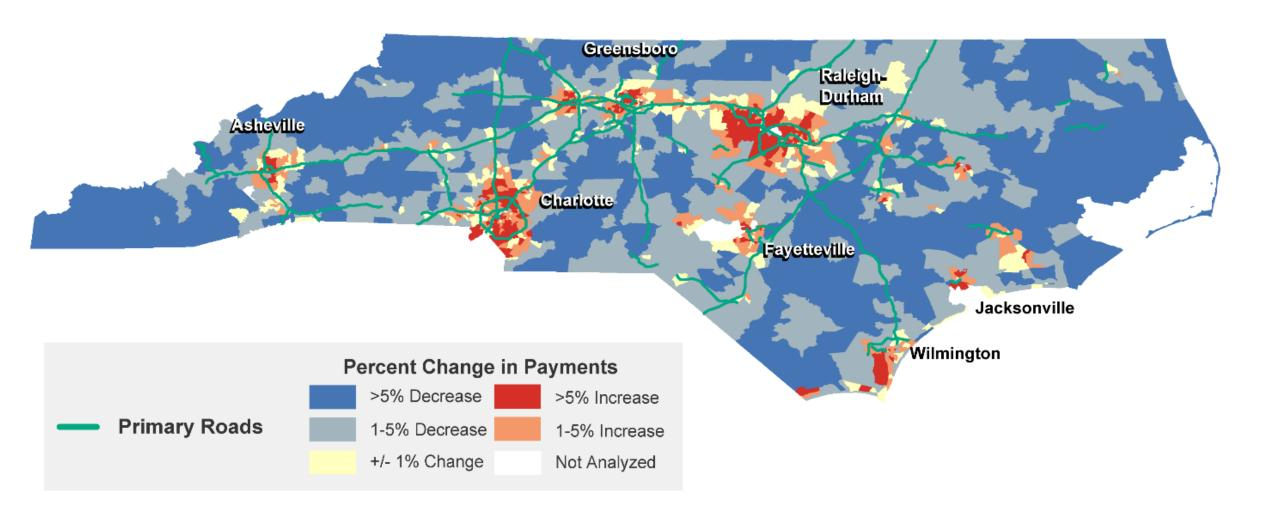




SO.... WHAT WOULD A **SHIFT** TO MBUF MEAN FOR NORTH CAROLINA HOUSEHOLDS?



There is minimal change under MBUF.





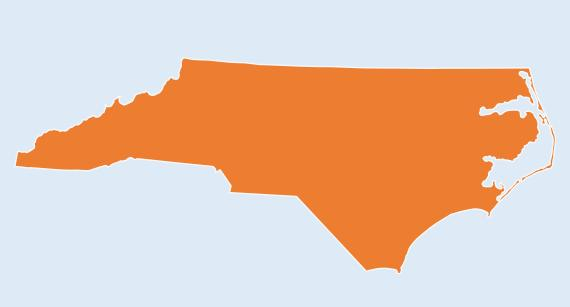
The average change is less than \$1.50 per month.

Geography	Change in Revenue Origin	% Shift	Geography	Average Fuel Tax	Annual Change Per Household under MBUF
LM Urban	\$6,680,000	+0.6%	LM Urban	\$217	\$17
LM Suburban	\$12,870,000	+1.1%	LM Suburban	\$253	\$10
Small Urban	\$190,000	0.0%	Small Urban	\$234	\$1
Mixed	-\$10,780,000	-0.9%	Mixed	\$358	-\$8
Rural	-\$8,950,000	-0.8%	Rural	\$343	-\$1 <i>7</i>
All Urban	19,740,000	+1.7%	All Urban	\$243	\$10
Statewide	\$0	0.0%	Statewide	\$297	\$0



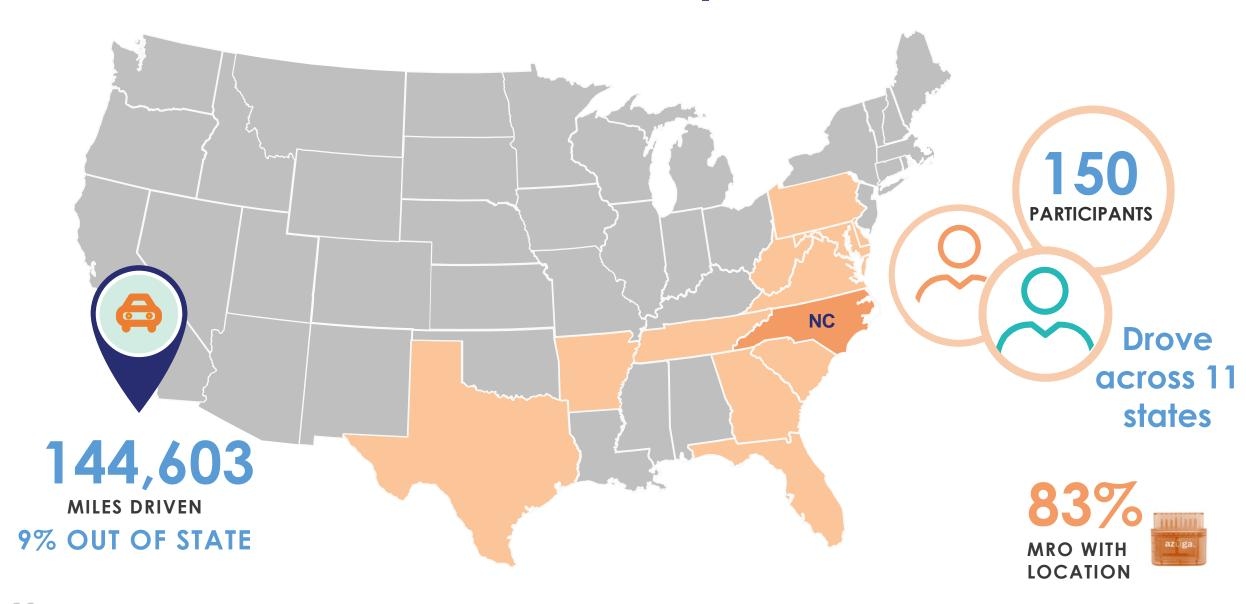
CURRENT NORTH CAROLINA MBUF PILOT

Starting the Conversation and Exploration of MBUF in North Carolina



- 5-Month Pilot (launch August 1st)
- Target 150 Stakeholders
 - DOT, Turnpike and Other State Officials (29% of participants)
 - Local, County and Regional (14%)
 - Consultants, Contractors, Suppliers (45%)
 - Other (12%) includes trucking companies,
 FHWA, NC Rural Center, NC Justice Center,
 etc.

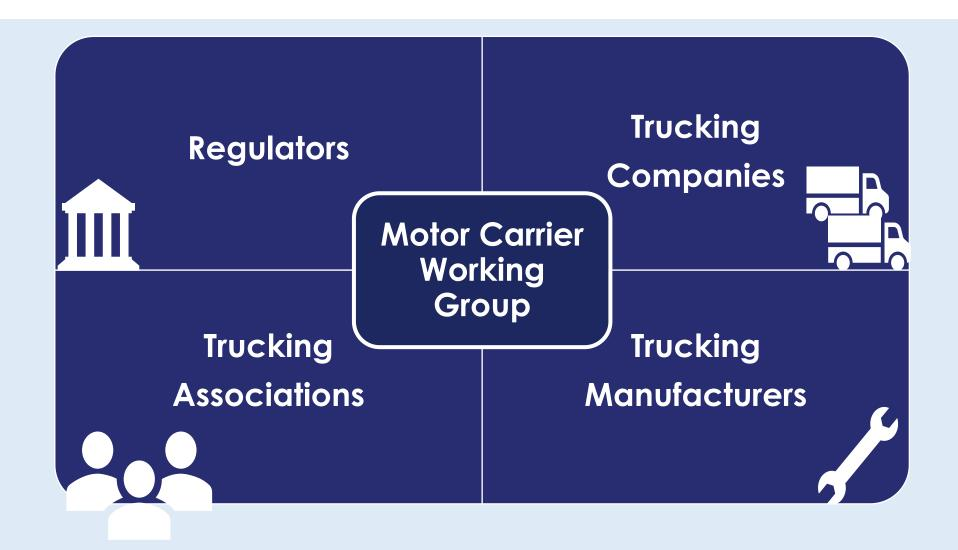
November 2020 Pilot Operations





ENGAGING THE TRUCKING INDUSTRY

The Motor Carrier Working Group:



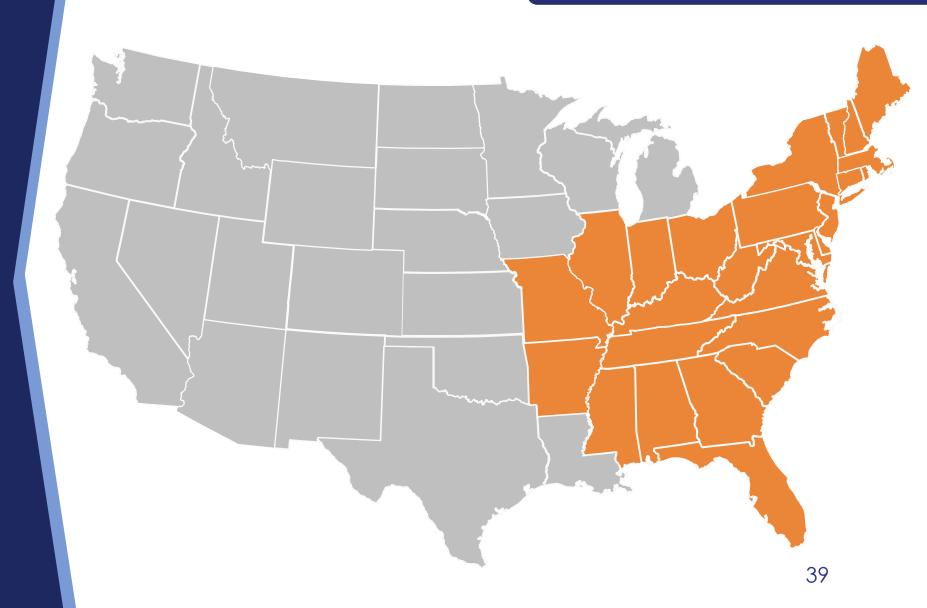
The Nation's First Multi-State MBUF Truck Pilot (2018-2019)

> 55 Trucks

6 Months

27States

1,430,000 MILES DRIVEN





Five key findings from the truck pilot:

1

2

3

4

5

Bringing the trucking industry's voice to the table is essential.

Trucks cannot simply be treated as big cars in an MBUF system.

Existing
regulations
provide
guidance for
MBUF
implementation.

One rate for all trucks doesn't work.

There is a need for further education.



The trucking industry is engaged in this work.



"The Eastern Transportation Coalition is methodical and systematic about what can work – and what likely can't – and we will continue to support this comprehensive, data-driven approach going forward."



ATA Bill Sullivan | Executive Vice President for Advocacy | American Trucking Associations



"We are grateful the Coalition's latest report accurately reflects many of these concerns, which are often overlooked or ignored by other organizations exploring MBUF."



Todd Spencer | President & CEO | OOIDA



"TCA is pleased to see that the Eastern Transportation Coalition's new study has produced much-needed multistate data on the viability of a mileage-based user fee (MBUF) for the trucking industry."



John Lyboldt | President | Truckload Carriers Association

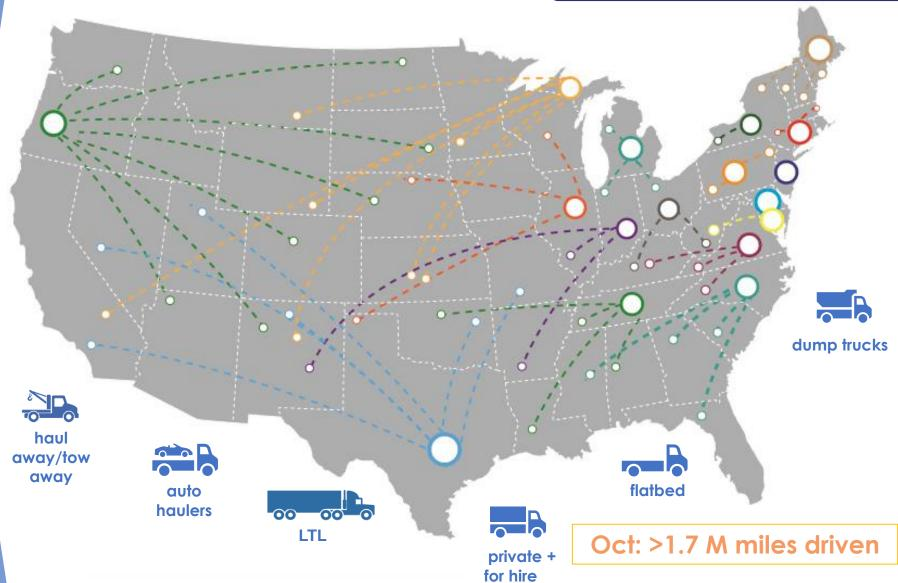
The 2020-2021 National Pilot

200Trucks

6 Months

48States

OUR PARTICIPANTS:



Key Topics Explored:



Fair and transparent rate setting



Synergies with existing regulatory processes and procedures



System compliance needs and monitoring



Holistic view of transportation fees





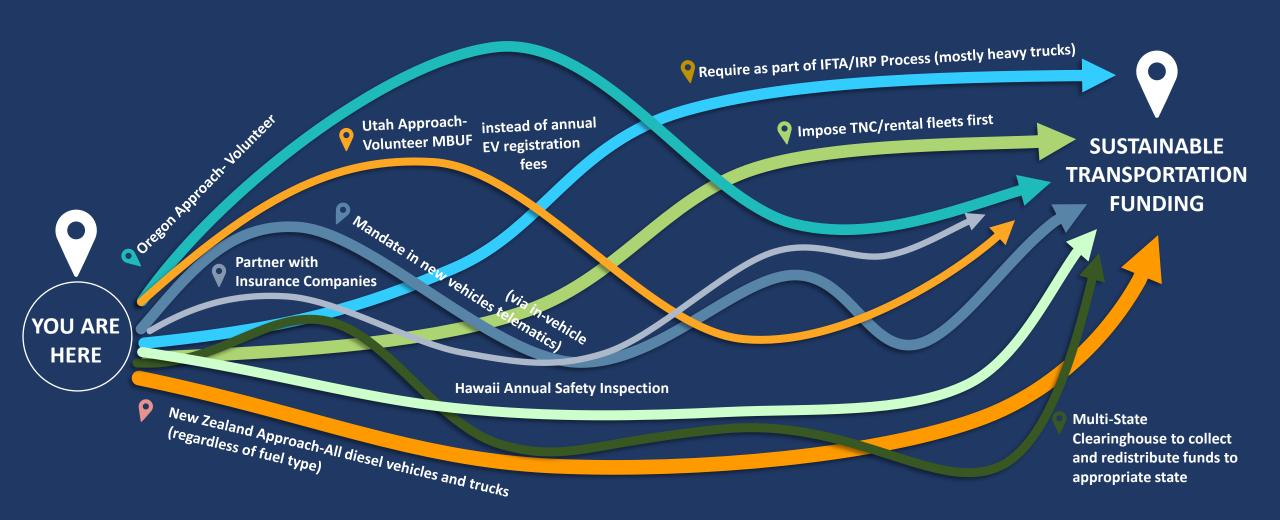
CONTINUING TO BRING INFORMATION TO NORTH CAROLINA


Next steps:



- Focus groups and pilot evaluation
- Expand household analysis to address socio-economic factors
- Expand pilot to include general public
- New approaches for mileage data
- Examine cost and methods for compliance and administration

What path(s) works for NC?





NO DECISIONS ARE BEING MADE.

THE COALITION'S
WORK IS HELPING
PROVIDE
INFORMATION TO
DECISIONMAKERS.

TETCOALITION.ORG





THANK YOU! QUESTIONS?

www.tetcoalitionMBUF.org