




Teacher Assistants							
	2019-20 Budge 417M	et 202	0-21 Budge 426M	et Allo	f 20-21 <u>tments</u> .3%		
•	<ul> <li>Purpose: Provides funding for teacher assistants' salaries and benefits</li> </ul>						
•	Formula: Nu	mber of cl	asses dete	rmined by	y a		
	ratio of 1:21:	Grade	# Classes	#TAs			
		Kindergarten	3	2			
		lst	2	I			
		2nd	2	I			
		3rd	3	I			
	AL RESEARCH DIVISION		4		March 3, 2021		

Central Office Administration						
	2019-20 Budget 90M	2020-21 Budget 92M	% of 20-21 Allotments 0.9%			
•	<ul> <li>Purpose: Provides funding for central office personnel salaries and benefits</li> </ul>					
•	<ul> <li>Formula: Funds frozen at FY 2002 level and adjusted in subsequent years by direct NCGA action</li> </ul>					
	FISCAL RESEARCH DIVISION 5 March 3, 2021					

Noninstructional Support Personnel						
	2010 20 Budget		% of 20-21			
	2019-20 Budget 424M	2020-21 Budget 431M	Allotments 4.3%			
	<ul> <li>Purpose: Supports clerical, custodians, substitute teachers, and other personnel or purposes</li> <li>Formula: \$274.80 per ADM; \$6K per Textbook Commission member for Clerical Assistants</li> </ul>					
<ul> <li>NOTE: Almost entirely supported by Lottery (FY 2019-20: \$386 million)</li> </ul>						
	CAL RESEARCH DIVISION	6	March 3, 2021			

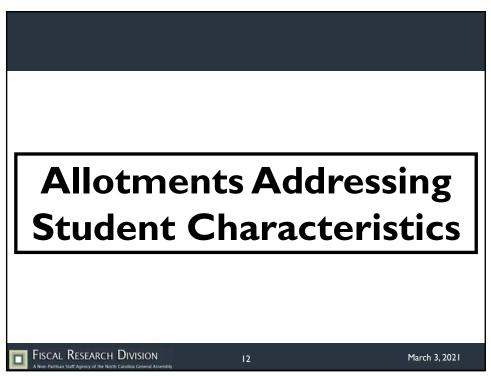
	structional S laterials	upplies/Classrc	om			
	2019-20 Budget 48M	2020-21 Budget 48M	% of 20-21 Allotments 0.5%			
<ul> <li>Purpose: Provides funds for classroom supplies and materials</li> </ul>						
•	Formula: \$30.12 grades 8 and 9 fo	2 per ADM plus \$2.6 or PSAT testing	9 per ADM in			
	AL RESEARCH DIVISION artistats Staff Agency of the North Carolina General Assembly	7	March 3, 20			

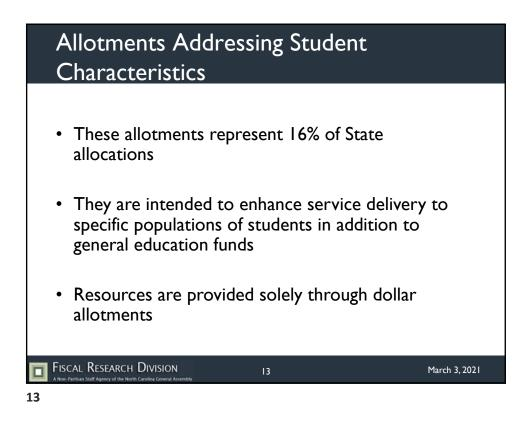


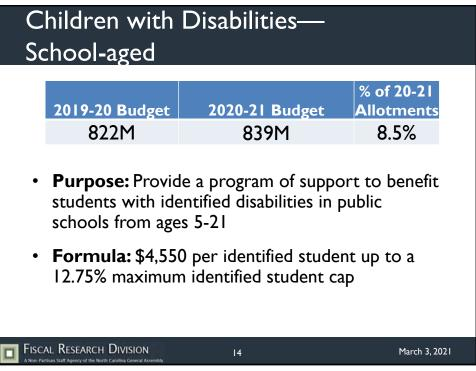
Textbooks						
	2019-20 Budget	2020-21 Budget	% of 20-21 Allotments			
	62M	62M	0.63%			
	instructional cor	les funds for textbook itent in paper and digit	al form			
•	Formula: \$32.26 per ADM in grades K-12					
•	Supported by \$1	0M in Indian Gaming				
	AL RESEARCH DIVISION rtisan Staff Agency of the North Carolina General Assembly	9	March 3, 2021			
9						

Transportation					
	2019-20 Budget 497M	2020-21 Budget 512M	% of 20-21 Allotments 5.2%		
		funds for transportatio	••=/•		
	ormula: Based on ting"	pupils transported and	l "budget		
<ul> <li>NOTE: Partially supported by Lottery (\$21.4 million) in FY 2020-21</li> </ul>					
	CAL RESEARCH DIVISION	10	March 3, 2021		

School Bus Replacement							
	2019-20 Budget 70M	2020-21 Budget 70M	% of 20-21 Allotments 0.7%				
•	• • • •	orts yellow school bus ous fleet (not for growt					
•	<ul> <li>Formula: Subject to availability of funds, policy is to replace all yellow buses exceeding 20 years or 250,000 miles of service, with certain exceptions:</li> <li>May not replace buses with less than 150,000 miles</li> <li>Only replace less than 15 years old if over 300,000 miles</li> </ul>						
Fisc A Non-P	CAL RESEARCH DIVISION	II	March 3, 2021				







# Children with Disabilities—

## Other Programs

			% of 20-21
Allotment	2019-20 Budget	2020-21 Budget	Allotments
Preschool Children	68M	73M	0.7%
Developmental Day Center	21M	21M	0.2%
Behavioral Support	13M	I4M	0.1%
Group Homes	5M	5M	0.1%
Community Residency Centers	5M	5M	0.1%

### **Preschool Children**

- **Purpose:** Support local programs which address unique needs of this population
- **Formula:** Dollar amount of average salary of a classroom teacher plus benefits; remaining funds distributed based on headcount of children ages 3, 4, and pre-K5

### Other Programs (available by LEA application)

15

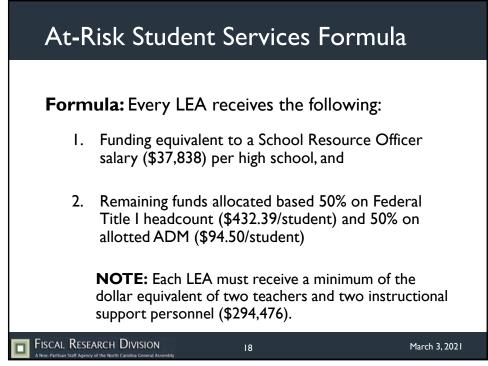
March 3, 2021

٦	FISCAL	Research	Division

15

# <section-header><equation-block><equation-block><equation-block><equation-block><text><text><text>

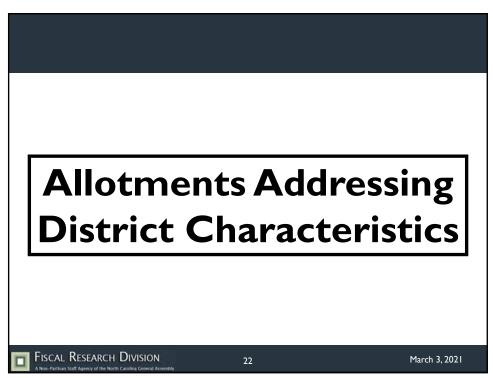
2	019-20 Budget	2020-21 Budget	% of 20-21 Allotments
	307M	307M	3.1%
	<ul> <li>alternative ins</li> <li>dropout prevenue</li> </ul>		

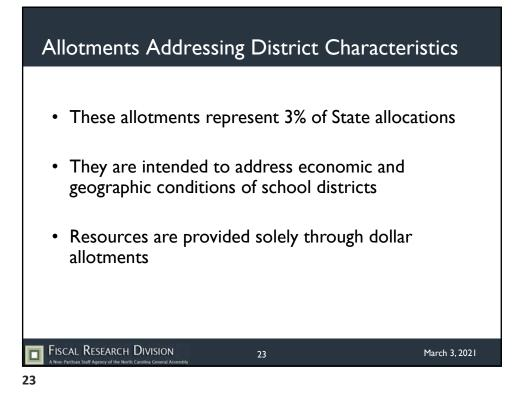


Disadvantaged Student Supplemental Funding							
	2019-20 Budget	2020-21 Budget	% of 20-21 Allotments				
	96M	101M	1.0%				
•	<ul> <li>Purpose: Provides supplemental funding to LEAs to enhance capacity to address the needs of disadvantaged students</li> </ul>						
•	• <b>Formula:</b> Distributed to all LEAs to provide the dollar equivalent of additional teaching positions based on relative wealth of the county						
Fisc A Non-Pa	AL RESEARCH DIVISION	19	March 3, 2021				

Limited English Proficiency						
	2019-20 Budget	2020-21 Budget	% of 20-21 Allotments			
	91M	101M	1.0%			
•	<ul> <li>Purpose: Provides funding to PSUs which serve at least 20 students (or 2.5% ADM) not proficient in English</li> </ul>					
<ul> <li>Formula: Funding provided for up to 10.6% of an PSU's ADM. Each PSU receives dollar equivalent of a teacher assistant position, with remaining funds allocated 50% on 3-year weighted average LEP headcount and 50% on LEP concentration.</li> </ul>						
	AL RESEARCH DIVISION	20	March 3, 2021			

E	Excellent Public Schools Act					
	2019-20 Budget 65M	2020-21 Budget 65M	% of 20-21 Allotments 0.7%			
		support multiple activi 2012-142 (2012 Appr nclude <sup>:</sup>				
	•	or students not demonst	rating			
	<ul> <li>Formative Diagnostic Assessment for all K-3 students</li> <li>Literacy Materials and Professional Development for K- 3 teachers, including device refreshment</li> </ul>					
<b>FISC</b> A Non-P	CAL RESEARCH DIVISION	21	March 3, 2021			



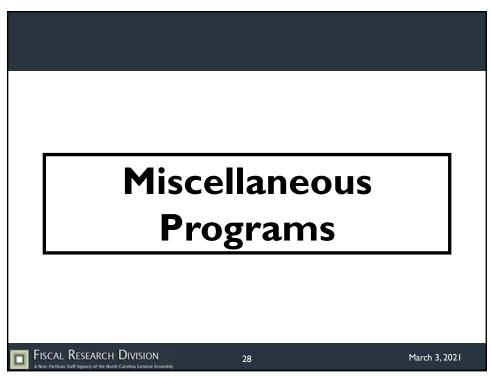


L	Low Wealth Supplemental Funding					
	2019-20 Budget 240M	2020-21 Budget 245M	% of 20-21 Allotments 2.5%			
•	below State-ave	des funding for countie rage ability to generate ort public schools				
•	<ul> <li>Formula: Only LEAs with wealth of less than the State average qualify. Qualifying LEAs can receive up to the amount required to bring that LEA up to the Statewide average local revenue per student; dependent on LEA funding effort.</li> </ul>					
	CAL RESEARCH DIVISION artisan Staff Agency of the North Carolina General Assembly	24	March 3, 2021			

Sı	Small County Supplemental Funding					
	2019-20 Budget 49M	2020-21 Budget 49M	% of 20-21 Allotments 0.5%			
•		les additional support sate for diseconomies				
•	<ul> <li>Formula: Funds are provided to County LEAs based on ADM, if less than 3,300</li> <li>If an LEA becomes ineligible due to increased</li> </ul>					
	ADM, the fund	ding is phased out over	* 5 years March 3, 2021			

Small County Supplemental Funding						
Small County Funding Parameters						
ADM Range	Funding	ADM Range	Funding			
Less than 600	\$1,710,000	2,001-2,300	\$1,560,000			
601-1,300 \$1,820,000 2,301-2,600 \$1,470,000						
1,301-1,700 \$1,548,700 2,601-2,800 \$1,498,000						
1,701-2,000 \$1,600,000 2,801-3,300 \$1,548,000						
FISCAL RESEARCH DIN A Non-Partisan Staff Agency of the North Carolin	/ISION a General Assembly	26	March 3, 2021			

Child and Family Support Teams						
	2019-20 Budget	2020-21 Budget  3M	% of 20-21 Allotments 0.1%			
•	dollars (social wo among education	nbination of positions orkers) to coordinate nal and human service risk children and their 5 initiative)	services agencies			
•		ons and dollars distrib g in the CFST Initiativ	•			
	AL RESEARCH DIVISION	27	March 3, 2021			



C	Cooperative and Innovative Programs					
	2019-20 Budget 30M	2020-21 Budget 30M	% of 20-21 Allotments 0.3%			
	<ul> <li>Program provides high school students the opportunity to earn college credit while in high school</li> </ul>					
	funding <ul> <li>CIHSs receive f</li> </ul>	CIHSs; not all receive supp unding based on the devel				
	,	which they operate uded a moratorium on school year	new CIHSs			
E Fisc A Non-7	CAL RESEARCH DIVISION	29	March 3, 2021			

Technology Programs						
Allotment School Technology Fund Connectivity	2019-20 Budget 18M 31M	2020-21 Budget 0 31M	% of 20-21 Allotments 0% 0.3%			
<ul> <li>School Technology Fund</li> <li>Allocated on \$/ADM Basis</li> <li>Supported by Civil Fines &amp; Forfeitures</li> <li>In FY 2020-21, funds transferred to school business modernization</li> </ul>						
<ul> <li>Connectivity</li> <li>Funds support the enhancement of school technology infrastructure and internet service costs, including wi-fi</li> </ul>						
FISCAL RESEARCH DIVISION	30 env		March 3, 2021			

# Miscellaneous Programs

			% of 20-21
Allotment	2019-20 Budget	2020-21 Budget	Allotments
Driver Education	28M	27M	0.3%
EVAAS	4M	4M	<0.1%
Liability Insurance	3M	3M	<0.1%
ADM Contingency Reserve	3M	3M	<0.1%
School Breakfast	2M	2M	<0.1%
School Lunch	0	4M	<0.1%
Testing	20M	20M	0.2%
Tort Claims	7M	7M	0.1%
Uniform Education Reporting System (UERS)	10M	10M	0.1%
*Drivers Education fu	nded by Civil Fir	nes and Forfeitu	ires
FISCAL RESEARCH DIVISION	31		March 3, 2021

31

# Miscellaneous Programs

Allotment	2019-20 Budget	2020-21 Budget	% of 20-21 Allotments
School Resource Officer Grants	30M	18M	0.2%
Advanced Teaching Roles	1.5M	1.5M	<0.1%
Computer Science Initiative	173K	200K	<0.1%
TAs to Teachers	IM	IM	<0.1%
AP & IB Test Fees	IIM	IIM	0.1%
CTE Test Fees	IM	IM	<0.1%
Teacher Performance Bonuses	40M	0 <b>M</b> *	0.4%
*In FY 2020-21, performanc for all teachers	e bonus funds were	reallocated to provi	de a bonus

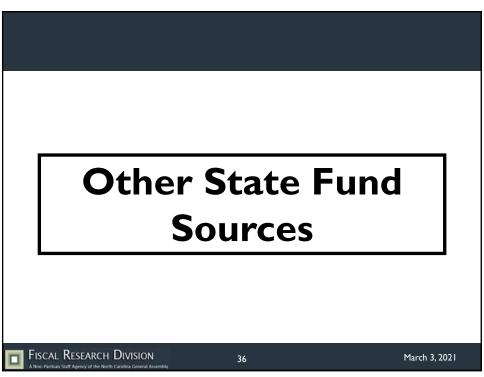
## **Recurring Directed Appropriations**

NCCAT4M4MTeach for America6M6MCommunities in Schools2M2MBeginnings for ParentsIMIM	Allotment	2019-20 Budget	2020-21 Budget
NCCAT4M4MTeach for America6M6MCommunities in Schools2M2MBeginnings for ParentsIMIM	DPI	52M	54M
Teach for America6M6MCommunities in Schools2M2MBeginnings for ParentsIMIM	Residential Schools	25M	25M
Communities in Schools2M2MBeginnings for ParentsIMIM	NCCAT	4M	4M
Beginnings for Parents IM IM	Teach for America	6M	6M
	Communities in Schools	2M	2M
Schools That Lead 350K 350K	Beginnings for Parents	IM	IM
	Schools That Lead	350K	350K

33

### Charter School Funding Charter Schools are entitled to both State and local K-12 funding per G.S. 115C-218.105 • State funding • Charter school receives same per-pupil share of State operational funding as its co-located LEA Local funding • LEA must provide to the charter, on behalf of each charter school student from the LEA, "an amount equal to the LEA's per pupil local current expense appropriation" FISCAL RESEARCH DIVISION March 3, 2021 34 34

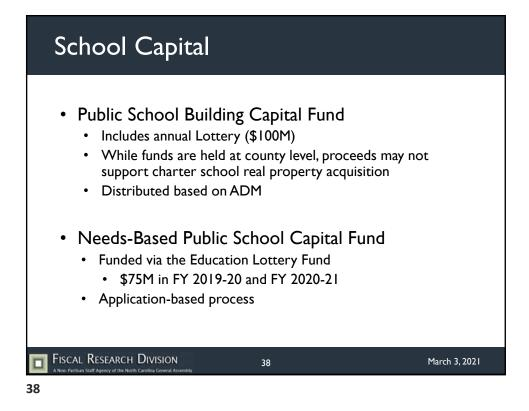
Charter School Funding						
State Charter School Funding: 2014-2020						
Fiscal Year	Funded ADM	State Funding	\$/ADM	# Schools		
2013-14	53,655	\$304,459,644	\$5,674	127		
2014-15	64,186	\$366,455,982	\$5,709	148		
2015-16	81,943	\$444,131,335	\$5,420	159		
2016-17	92,112	\$513,450,126	\$5,574	167		
2017-18	101,689	\$580,772,383	\$5,711	173		
2018-19	111,605	\$675,314,240	\$6,05 I	184		
2019-20	117,264	\$734,721,661	\$6,266	196		
Source: Department of	Public Instruction (Highl	ights), 2012-2020				
FISCAL RESEARCH A Non-Partisan Staff Agency of the North		35		March 3, 2021	I	

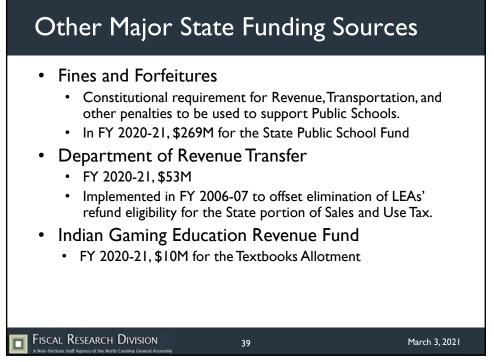


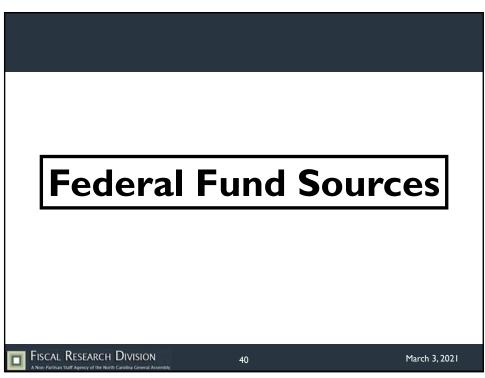
NC Lottery Proceeds for Edu	ication
-----------------------------	---------

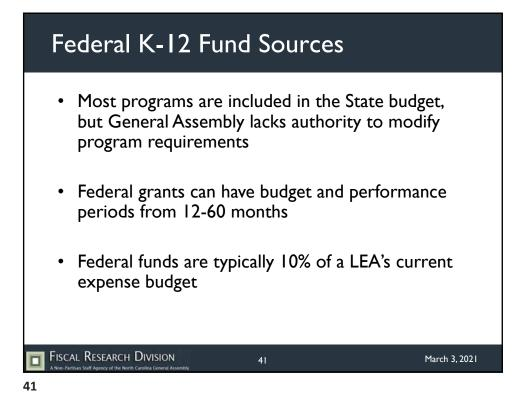
 G.S. 18C-164(a) mandates that net revenues of the NC State Lottery Fund shall be transferred at least 4 times per year to the <u>Education Lottery Fund</u>

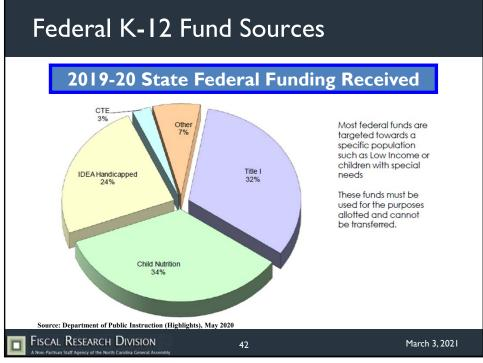
	FY 2019-20	FY 2020-21
Noninstructional Support Personnel	\$385,914,455	\$385,914,455
Prekindergarten Program	\$78,252,110	\$78,252,110
Public School Building Capital Fund	\$100,000,000	\$100,000,000
Needs-Based Public School Capital Fund	\$75,000,000	\$75,000,000
Education Lottery Scholarship	\$30,450,000	\$30,450,000
UNC Need-Based Financial Aid	\$10,744,733	\$10,744,733
LEA Transportation	\$21,386,090	\$21,386,090
Total Appropriation	701,747,388	\$724,399,707
FISCAL RESEARCH DIVISION 37		March 3, 2021











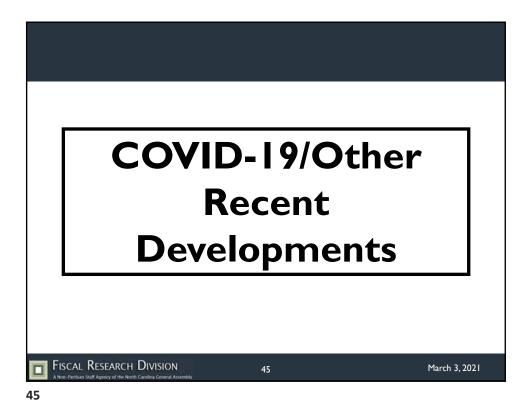
# FY 2019-20 Federal K-12 Fund

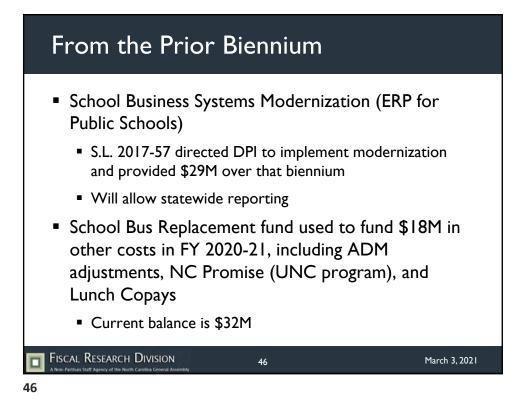
Sources

Every Student Succeeds Act	State Aid
College- and Career-Ready Students	\$429,655,342
College- and Career-Ready Students School Improvement	\$31,002,302
ESEA Title I Migrant	\$4,291,683
ESEA Title I Neglected and Delinquent	\$682,027
Supporting Effective Instruction	\$50,458,568
English Language Acquisition	\$13,715,278
Student Support and Academic Enrichment	\$31,045,817
21st Century Community Learning Centers	\$31,554,741
Rural and Low-Income Schools Program	\$3,913,926
Education for Homeless Children and Youth	\$2,725,446
NC Advancing Charter Collaboration and Excellence for Students (NC Access)	\$4,675,255
	\$603,720,385
Individuals with Disabilities Education Act	
Special Education - Grants to States	\$328,320,840
Special Education - Deaf/Blind	\$282,700
Special Educaion - State Program Improvement Grant	\$1,486,541
Special Education - Preschool	\$9,558,398
	\$339,648,479
scal Research Division 43	March 3, 2021

43

FY 2019-20 Federal K-12 Fund Sources			
Perkins IV Career and Technical Education Basic Miscellaneous	\$25,192,142		
Substance Abuse and Mental Health Services (SAMHS) Sexual Risk Avoidance Education Child Nutrition - Fresh Fruits and Vegetables Child Nutrition Hurricane Relief Hurricane Dorian	\$1,408,057 \$1,261,500 \$4,336,456 \$525,000,000 Est. \$3,395,009 <b>\$535,401,022</b>		
FISCAL RESEARCH DIVISION 44	March 3, 2021		





COVID-19 CRF Funds					
\$358M of Coronavirus Relief Fund (CRF) money					
ltem	Appropriated	ltem	Appropriated		
School Nutrition	\$75M	Direct Grants	\$2.6M		
Summer Learning	\$70M	Staff Devices	\$5M		
EC Grants	\$37M	Student Support	\$5M		
Student Devices	\$30M	Cybersecurity	\$4.5M		
PPE	\$27M	LMS	\$1.488M		
Low Wealth	\$22M	Bus Connectivity	\$IM		
Connectivity	\$21M	Digital Safety	\$IM		
Health Personnel	\$10M	Residential Schools	\$660K		
Nondigital resources	\$3M	Mt.Airy School Bus	\$115K		
FISCAL RESEARCH DIVI		47	March 3, 2021		

